

Neo-Dyn[®] Series 162P Differential Pressure Switch

Adjustable high pressure differential switch. Rugged construction with efficient Nega-Rate® Belleville disc spring sensing mechanism. Maintains set point at high system pressure. Available in all stainless steel construction with hermetically sealed electrical assembly for corrosive atmospheres.

Operating Pressure Data							
Adjustable Range Number	Adjustable Set Point Range		Deadband	Maximum Recommended	Proof Pressure		
	Increasing	Decreasing	(approximate)	System Pressure	Simultaneous	High/Low	Low/High
2	6 to 50	1 to 45	5	5000	7500	2500	2500
4	20 to 90	10 to 80	10	5000	7500	2500	2500
6	30 to 200	10 to 180	20	5000	7500	2500	2500
8	180 to 350	150 to 320	30	5000	7500	2500	2500
9	325 to 1000	225 to 900	100	5000	7500	2500	2500

All values given in psid.

Standard Specifications

Electrical

Snap action electrical switch assemblies, Part Numbers 057-0770 & 057-0772 (Form C) and 057-0771 & 057-0773 (Form CC), are listed by Underwriters' Laboratories, Inc., FM Approvals, CSA International and NCC (INMETRO). See the miscellaneous option N for additional listings.

Electrical Connection

1/2 NPT male conduit connection with PVC insulated 18 AWG, 18" long leads

Pressure Connections 1/4 NPT Female

Temperature Range* Ambient: -40°F to +180°F

(-40°C to +82°C)

Media: -40°F to +300°F

(-40°C to +149°C)

*Temperature limits change with O-Ring selection. See Electrical Assembly specification sheet for Temperature Class Ratings.

External 1/2" hex head Note: Turn clockwise to increase set point; approximately 24 turns through range

Shipping Weight

Aluminum: Approximately 3 lbs Stainless Steel: Approximately 7 lbs



Ordering Sequence — Select desired option for each category

OPTIONS

Wetted Material

- Aluminum port, Teflon coated polyimide diaphragm, steel, and Buna-N O-Ring
- Stainless steel ports, Teflon coated polyimide diaphragm and Buna-N O-Ring

Adjustable Range

1 psid dec. to 50 psid inc. 10 psid dec. to 90 psid inc. (0.1 bar dec. to 3.4 bar inc.)

(0.7 bar dec. to 6.2 bar inc.) 10 psid dec. to 200 psid inc. (0.7 bar dec. to 13.8 bar inc.)

150 psid dec. to 350 psid inc. (10.3 bar dec. to 24.1 bar inc.) 225 psid dec. to 1000 psid inc. (15.5 bar dec. to 69.0 bar inc.)

- 11 amp, 1/4 hp at 125 or 250 VAC; 5 amp resistive, 3 amp inductive at 28 VDC; 5 amp resistive at 125 VDC
- 11 amp, 1/4 hp at 125 or 250 VAC; 5 amp resistive, 3 amp inductive at 28 VDC; .5 amp resistive at 125 VDC

Includes an explosion proof, hermetically-sealed electrical assembly. EX d IIC. Division 1 and 2, Class I, Groups A, B, C, and D; Class II, Groups E, F, and G. NEMA 4X, 7, and 9; IP66. Leads are factory sealed and Pressure Switches are Dual Seal Certified.

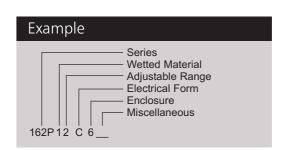
- Epoxy paint exterior extra protection for severe environments
- Viton O-Ring
- **EPR O-Ring**
- SIL approval and marking, per IEC61508 (includes FMEA report)
- 3/4 NPT conduit box with terminal strip (Groups C & D only, not available with N option) Gold electrical contacts for extremely low current applications
- (1 Amp at 125 VAC; 1 Amp Res, 0.5 Amp Ind. at 28 VDC) ATEX and IECEx with CE Mark
- 72" Electrical free leads

Special (Consult representative or factory)

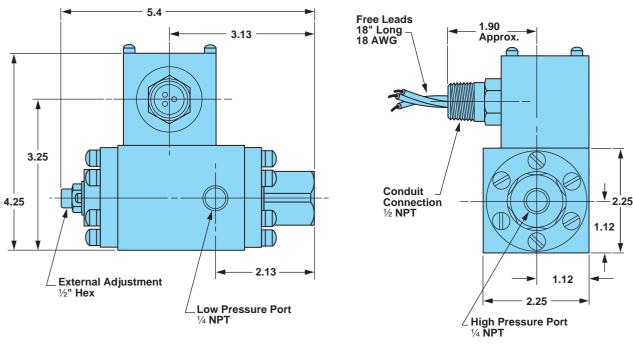
- Non-catalog adjustable range and/or set point, deadband and proof pressure
- Chemical seals installed

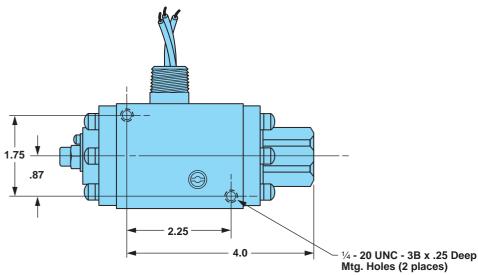
Ordering Procedure

- When factory presetting is desired, stipulate set point, increasing or decreasing, and system pressure
- Insert available option number or letter designation as required



Envelope Dimensions





Electrical Form

